## Delta Thailand Briefing

#### 3Q FY2022 Earnings – Three Month Period Ended 30 Sept 2022



## **Corporate Mission**

To provide innovative, clean and energy-efficient solutions for a better tomorrow.

1,508 Delta PV inverters with up to 98.6% efficiency support a 75.4MW solar energy project in Denmark to power 32,250 homes / year

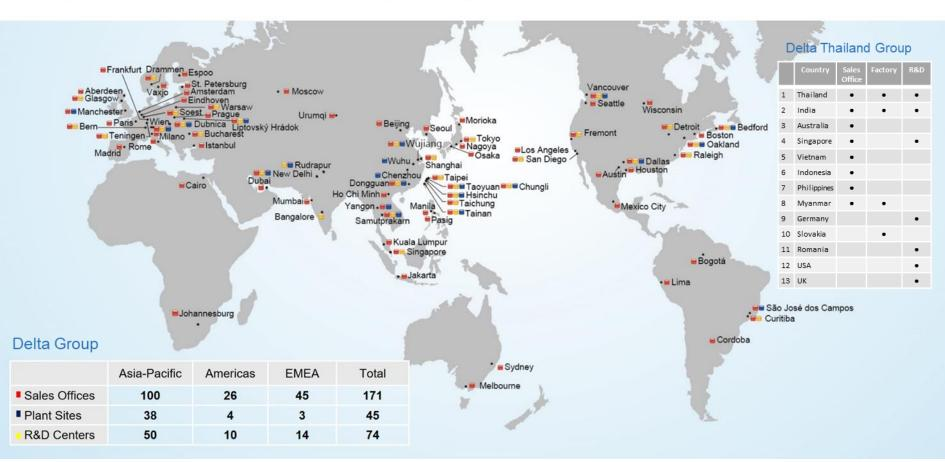


#### Brand Promise Smarter. Greener. Together.

"**Smarter**" is our continuous innovation in power electronics technology. "**Greener**" represents Delta's mission since our founding. "**Together**" is our business philosophy in building long-term partnership with our stakeholders.



## **Global Operations**



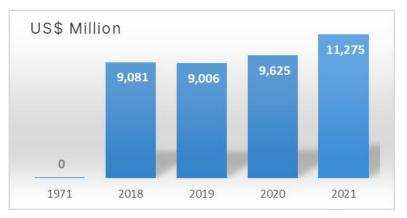
## **Delta Group Overview**

- Founded in 1971
- World's Leader in Switching Power Supplies and DC Brushless Fans
- Dedicated to providing:
  - Telecom Power Systems
  - Industrial Automation
  - Passive and Magnetic Components
  - Networking Products
  - Visual Displays
  - Data Center Infrastructure
  - Renewable Energy and Energy Storage
  - EV Charging Infrastructure



Bruce Cheng Founder and Honorary Chairman

Yancey Hai Chairman





## **Delta Thailand Overview**

#### Founded in 1988

- Thailand's largest listed electronics manufacturer on the Stock Exchange of Thailand (SET)
- Business management center for Southeast Asia, India and Australia/ New Zealand markets
- Product development management center with R&D centers in Bangkok (Thailand), Soest/ Teningen (Germany),UK, USA, India and Bucharest (Romania).
- Manufacturing management center to synergize advanced technologies and highly efficient production across manufacturing plants in Thailand, India, Slovakia and Myanmar.



GURGAON, INDIA

BUCHAREST, ROMANIA



TENINGEN, GERMANY Industrial, Medical Power

#### Group R&D



BANGPOO, THAILAND Storage, Server, Industrial



## **Major Shareholders**

A subsidiary of Delta Electronics, Inc. (Taiwan)

Top Shareholders (as of 1 March 2022)	Holding	%
DELTA ELETRONICS INT'L (SINGAPORE) PTE. LTD	534,479,306	42.85%
DELTA INTERNATIONAL HOLDING LIMITED	191,984,450	15.39%
CITI (NOMINEES) LIMITED-CBHK-PBGSG-RESTRICTED SHARES	172,845,420	13.86%
DELTA ELECTRONICS INC.	69,128,140	5.54%
THE HONGKONG AND SHANGHAI BANKING CORPORATION LIMITED, HONGKONG BRANCH	60,200,000	4.83%
RAFFLES NOMINEES (PTE) LIMITED	57,413,000	4.60%
UBS AG HONG KONG BRANCH	54,760,000	4.39%
THAI NVDR COMPANY LIMITED	30,387,077	2.44%
SOUTH EAST ASIA UK (TYPE C) NOMINEES LIMITED	12,384,291	0.99%
STATE STREET EUROPE LIMITED	7,557,167	0.61%
OTHERS	56,242,763	4.50%
Total Shareholdings	1,247,381,614	100.00%



## **Business Categories**

#### Power Electronics

Power & System Components Fans & Thermal Management Automotive Electronics



#### **Automation**

Industrial Automation Building Automation





#### Infrastructure

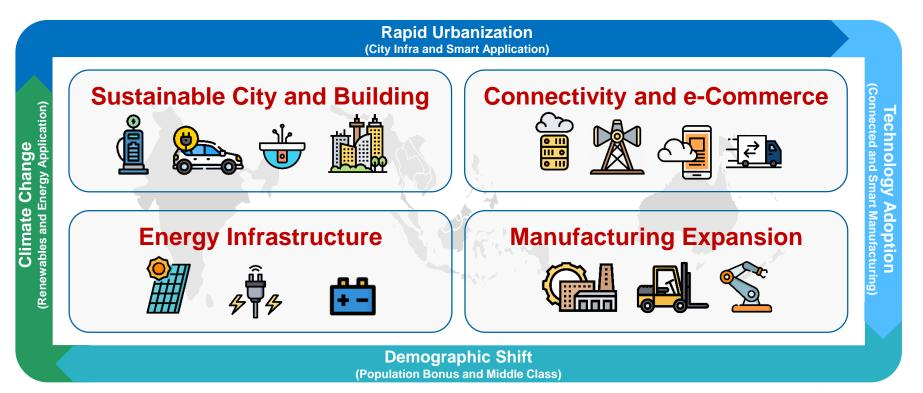


#### ICT Infrastructure Energy Infrastructure & Industrial Solutions





#### **Delta Solutions Address Global Megatrends**





#### **Delta Green Solutions**







#### **Delta is Everywhere**

We Provide the Answers with High Value Added Products & Solutions



Delta datacenter for leading telco in Vietnam



Delta provides Mitsubishi Thailand with EV charger and battery solutions

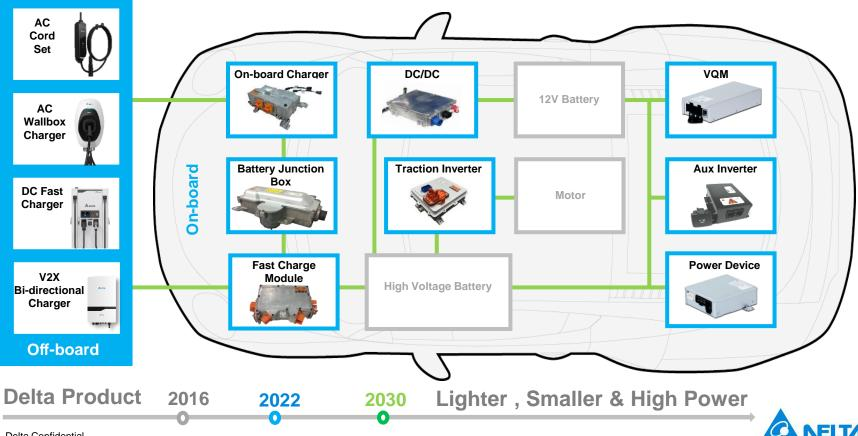


Delta security cam in Bangkok's public transport

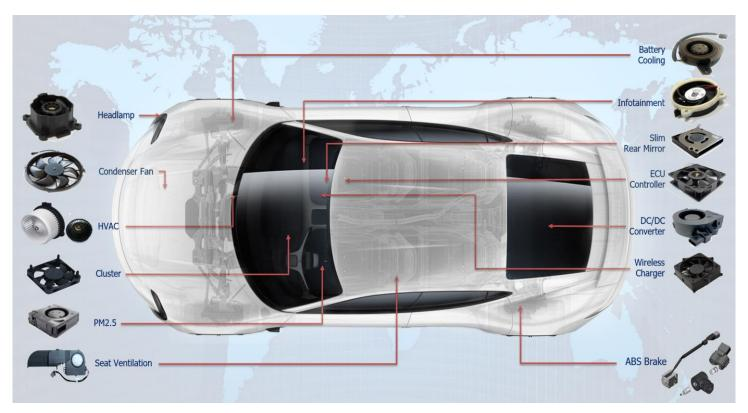


Delta EV chargers in major Bangkok mall

#### **Electric Vehicle Solutions**



#### **EV/ Vehicle Thermal Management Products**





#### **A Business Built on Sustainability**





## **ESG Award & Recognition**





# 3Q-2022 Financial Performance



## **Financial Highlights**

Unit : USD Million

Product Group	1Q21	2Q21	3Q21	4Q21	1Q22	2Q22	3Q22	9M21	9M22	2017	2018	2019	2020	2021
Power Electronics	448	478	470	507	558	610	667	1,396	1,835	913	1,064	1,032	1,256	1,903
Infrastructure	158	161	154	159	160	177	161	472	498	475	510	539	686	631
Automation	18	16	16	15	21	21	20	50	62	52	56	60	53	66
Others	1	1	1	1	2	1	0	4	3	6	11	5	4	4
Sale Revenue	625	656	641	682	741	809	849	1,922	2,398	1,446	1,640	1,636	1,999	2,604
YoY Growth	55%	46%	15%	16%	19%	23%	32%	36%	25%	9%	13%	(0.2%)	22%	30%
Gross Profit	<b>136</b> 21.8%	144 22.0%	<b>124</b> 19.4%	<b>134</b> 19.6%	<b>157</b> 21.3%	<b>204</b> 25.3%	<b>197</b> 23.2%	<b>405</b> 21.1%	<b>559</b> 23.3%	369 25.5%	<b>379</b> 23.1%	<b>337</b> 20.6%	<b>488</b> 24.4%	539 20.7%
Operating Profit	<b>46</b> 7.4%	45 6.8%	<b>40</b> 6.2%	56 8.2%	69 9.3%	113 14.0%	102 12.0%	131 6.8%	<b>283</b> 11.8%	163 11.3%	146 8.9%	<b>75</b> 4.6%	<b>215</b> 10.7%	<b>187</b> 7.2%
Net Profit	58 9.2%	53 8.0%	46 7.2%	62 9.2%	84 11.3%	123 15.2%	113 13.3%	157 8.1%	320 13.3%	145 10.0%	158 <mark>9.6%</mark>	94 5.8%	225 11.3%	209 8.0%
YoY Growth	112%	(17%)	(57%)	22%	46%	134%	145%	(10%)	105%	(10%)	9%	(40%)	139%	(7%)
18 Delta Confidential														

## **Revenue Structure & Geographic Profile**



on locations of the customers \*As at 31 December 2021

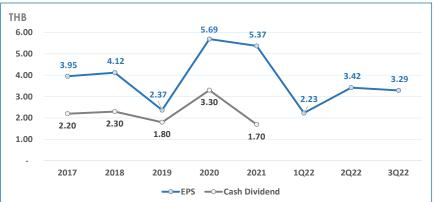


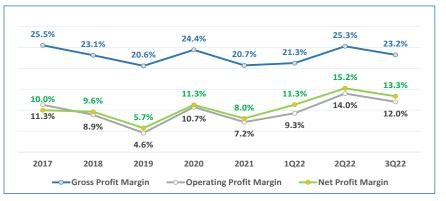
#### **Segmental Revenue Performance**

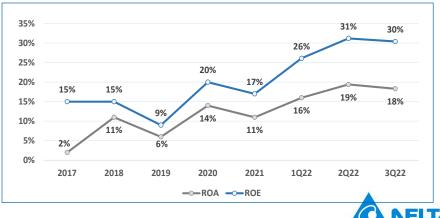
Sales of EV Power Delta Fan & Thermal Management Delta India Business USD million USD million USD million 200.0 24.4% 24.1%22.3%20.5% 21.5% 23.9% 24.0% 24.5% <sup>18.4%</sup>17.8% 19.9% 26.7% 180.0 4.9% 120.0 19.5% 22.5% 16.6% 16.6% 21.8% 21.2% 13.4% 13 0 21.30% 16.70% 16.60% 14.60% 100.0 11.3%10 5 160.0 10.5 18.30% 16.80% 18.80% 14.75% 100.0 19.0% 17.9% 19.7% 15.80% 16.10% 140.0 14.70% 80.0 15.50% 80.0 120.0 74.3 6.2% 7.90% 53.7 100.0 60.0 60.0 53.7 83.8 88.8 92.9 100.7 80.0 36.0 35.2 35 0 40.0 65.8 <sub>61.4</sub> 71.3 71.2 71.2 40.0 60.0 32.5 67.0 58.6 61.6 57.7 52. 57.1 54.9 57.0 57.9 56.1 49.4 50.0 48.4 30.7 45.1 51.3 84.7 20.0 50.4 40.0 38.1 20.0 20.0 1019 2019 3019 4019 1020 2020 3020 4020 1021 2021 3021 4021 1022 2022 3022 1019 2019 3019 4019 1020 2020 3020 4020 1021 2021 3021 4021 1022 2022 3022 1Q19 2Q19 3Q19 4Q19 1Q20 2Q20 3Q20 4Q20 1Q21 2Q21 3Q21 4Q21 1Q22 2Q22 3Q22 Fans & Thermal Management -----% GP US & Asia EU ---- % GP 500.0 24.7% 19.5% 19.5% 450.0 14.9% 13.4% 13.1% 500.0 300 400.0 27.0% 25.0% 17.1% 17.3% 17.5% 23.5% 23.0% 15.8% 21.7% 15.2% 19.9% 12.7% 350.0 250 400.0 142.2 181.7 300.0 200 250.0 300.0 150 200.0 246.6 200.0 230.1 77.9 106.4 150.0 212.6 100 193.3 255.1 297.4 172.3 282.5 66.3 156.4 218.3 100.0 107.0 229.0 225.6 220.3 100.0 205.8 50 116.9 50.0 101.0 81.3 48.9 2017 2018 2019 2020 2021 9M22 2017 2018 2019 2020 2021 9M22 2017 2018 2019 2020 2021 9M22 US & Asia EU ---- % GP Delta India Sales Revenue 

#### **Profitability Performance**









## Smarter. Greener. Together.



To learn more about Delta, please visit <u>www.DeltaThailand.com</u> or scan the QR code



## High Value Added Products & Solutions

# We are dedicated to creating a cleaner and more energy-efficient tomorrow



## **Success Stories of Delta Group**



Articulated robots applied for function testing of SCARA robots to shorten testina time.

High-power UPS

solutions for Alibaba

LED-based DLP Video

walls for the first traffic management center in Banaalore, India.



EV charging solutions in Northern and Western Europe.



InfraSuite datacenter solution for a web-hosting company in Berlin that serves a large Germany shopping website.





PV inverters for 75.4 MW solar energy project in Denmark.

Ultron and Modulon series UPS 100-160 kVA safeguard operations of MRI and CT Scan equipment in the Philippines.



Rooftop Solar System with 27 30 kW RPI M30A saves 1.226 MWh/Year for farm in Queensland, Australia,



Active Power Filters (APF) for power management of electrical equipment in a landmark tower in



Melbourne, Australia.



Solar farm with 20 Delta C500 inverters aenerates an up to 1,200 MWh/Month in Kadappa, India.



Smart monitoring and power management solution for a countrywide ATM network in India



PV inverters for rooftop solar solution that generates an average of 165 MWh/Month in Kolar, India.



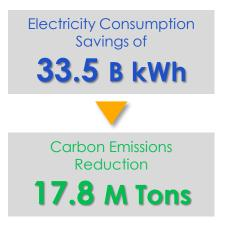
Modulon DPH 200 kVA for the datacenter of one of The top telecom companies in Thailand.



## **Energy Savings for Delta Customers**



From 2010 to 2020, Delta's high efficiency products and solutions helped customers





#### Power Electronics Components



Power Chokes for Portable Devices / Cloud Computing / Automotive Ultra Small Sizes down to 1.25\*1.0\*1.0 mm<sup>3</sup> Max Operating Temp. 165°C



Optical Transceiver Modules



**RF Modules** 



EMI Filters / Solenoids



Power Magnetic Components for Portable Devices / Industrial Applications



Power Module for Portable Devices / Cloud Computing / Industrial Applications Smallest Sizes down to 2.0\*2.5\*1.0 mm<sup>3</sup>



Current Sensing Resistors for Portable Devices / Automotive / Industrial Applications Small Sizes down to 0201mm High Wattage up to 9W



Miniaturization Fuse Resistance Protectors Small Sizes down to 4.0\*3.0\*0.85 mm<sup>3</sup>



# Power & System



# Power & System

Desktop, Workstation, Printer, Surveillance

Game and entertainment

Single UPS







**External Power Supply** 



TV, Home Appliance Inverter and PWBA







Low speed Mobility control board, Battery Charger





#### **Power Electronics** Fans & Thermal Management



Ventilation Fans





Electronically Commutated Fans



Portable Device Fans and Blowers



Cabinet Thermal Solution Products Air Conditioners and Heat Exchangers



Automotive, Server, Storage, Industrial and Consumer Fans and Blowers



**Thermal Management Products** 



#### **Power Electronics** Automotive Electronics



Integrated Power Electronics



Traction Inverter



Traction Motor



OBC&DCDC Combo



**Bi-Directional OBC** 



On Board Charger



DC/DC Converter



48V DC/DC Converter



On Board Generator



Battery Junction Box



DCGM



EVCC

DCGM: Digital Communication Gateway Module, EVCC: Electric Vehicle Communication Controller



#### **Power Electronics** Innergie

-	On	e F	or	All	•
---	----	-----	----	-----	---



TAIWAN EXCELLENCE 2020

Innergie 60C Pro **USB-C** Power Adapter 60W · Ultra Compact



 ${ \odot }$ 

Innergie 45H (Intl) USB-C Power Adapter 45W · USB-C+A

- Laptop -



20000000

Innergie 65U Pro (Intl) Laptop Power Adapter 65W · Ultra Compact

- Mobile -



Innergie 30D USB-C Car Charger 30W · USB-C + A



Innergie 27M **USB-C Wall Charger** 27W · USB-C+A

- Accessory-



#### **Automation** Industrial Automation

DIA Softe

Delta DIAview SCADA System

elta DL

Manufacturing Operation -Management Equipment Control & —— — Visualization



Industrial Energy Management System (IEMS) DIAEnergie Manufacturing Execution System (MES) Equipment IoT Platform DIALink SCADA System DIAView Block Control System (BCS)



Network

IIoT Industrial Cloud Routers / Industrial Fieldbus Solutions



Industrial Network Solutions



#### **Automation** Industrial Automation

#### Control

Drive & Motion



Industrial PCs (IPC & PPC)



Human Machine Interfaces (HMI)



PC-Based Motion Controllers (PAC)



Programmable Logic Controllers (PLC)



**CNC** Controllers





AC Motor Drives

Servo Systems



**Power Regeneration** 



Linear Stages and Modules for Motion Control



#### **Automation** Industrial Automation

#### **Field Device**



Machine Vision Systems

Smart Sensors



Rotary Optical Encoders



Pressure Sensors



Temperature Controllers



Power Meters



Robot

SCARA Robots



Articulated Robots





**Robot Workstations** 



Production Automation Customized Applications

Production AOI Customized Applications





#### **Automation** Building Automation



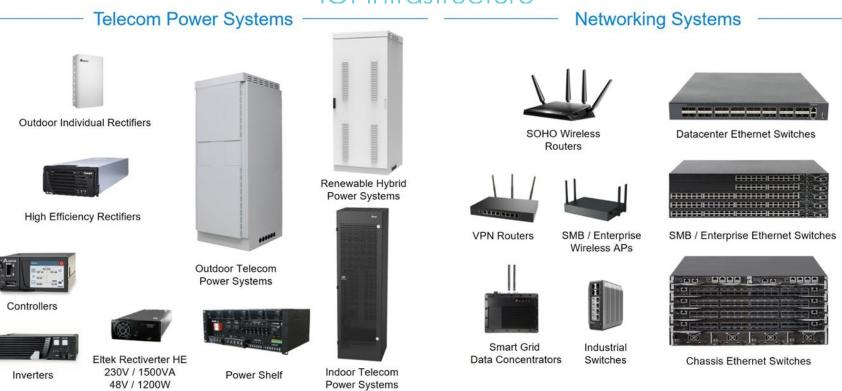


#### **Automation** Building Automation





# Infrastructure



EIT/


## Infrastructure

ICT Infrastructure

**UPS & Datacenter Infrastructure** 



#### Infrastructure Energy Infrastructure



FIT

#### Infrastructure Industrial Solutions

#### Industrial Inspection



Automatic Test System



Energy-Recycling Burn-in Chamber



High Voltage and Precision Power Supplies



**Power Supplies** 

Programmable Power Supplies

- High Power Motor Drive —



Industrial CT



Industrial Vision



X-Ray Generators



Medium Voltage Drives



## Infrastructure

Visualization **Display & Visualization** 



LED Display



#### Infrastructure vivitek

William .

Pocket & Personal Projectors



**Portable Projectors** 



Home Cinema Projectors



**Multimedia Projectors** 



**Education Projectors** 



Large Venue Projectors

GOLDEN PIN DESIGN AWARD



Novo Collaboration Solutions











## Infrastructure

#### Image & Medical

#### Healthcare



#### Imaging Equipment



**Blood Glucose** Monitoring Systems



**Fingertip Pulse** Oximeters



Mesh Nebulizers



Rapid Test Reader





X-Ray System



In vivo X-ray Micro CT



Ex vivo X-ray Micro CT



## Where You Can Find Us

www.deltathailand.com











